



NICHOLAS PH

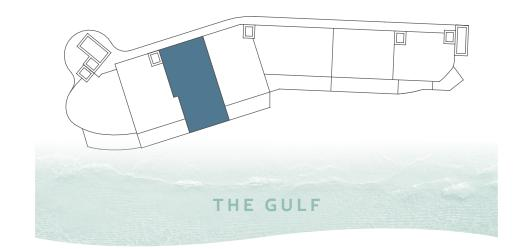
3 BED | 3.5 BATH | STUDY

RESIDENCE: 2,944 SF



This floor plan is conceptual for marketing purposes as a guide only, is subject to change, and may include optional features. Any furnishings shown or depicted are not included. Generally, the percentage ownership attributable to the units is based upon the total square feet of the indoor and outdoor living areas of each unit, which may include the balcony. All content (including information about square footage, features, fixtures, fixtures, fixtures, fixtures, fixtures, fixtures, fixtures, fixtures, and specifications) provided are conceptual based on preliminary development plans; developers reserve the right to make modifications and changes to the project, in whole and in part, and to the information contained herein. Dimensions including square footage and specifications are approximate, subject to change without notice, and subject to normal construction variances and tolerances. Please refer to the Condominium Information Statement and the proposed condominium documents included with same for further information and disclosures with regard to methodology of square feet calculations, percentage ownership allocations, and the like. The construction of the proposed improvements are subject to modifications which may be required by applicable city or governmental permitting requirements.







RESIDENCE:	3,140 SF
	EQCE

3 BED | 3.5 BATH | STUDY

PHILLIP PH

Ν

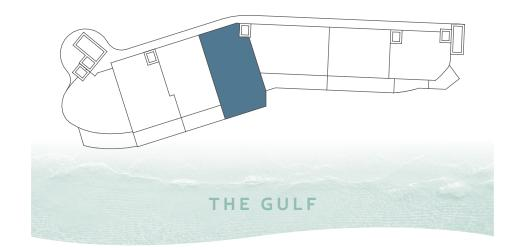
 \wedge





This floor plan is conceptual for marketing purposes as a guide only, is subject to change, and may include optional features. Any furnishings shown or depicted are not included. Generally, the percentage ownership attributable to the units is based upon the total square feet of the indoor and outdoor living areas of each unit, which may include the balcony. All content (including information about square footage, features, fixtures, fixtures, finishes, and specifications) provided are conceptual based on preliminary development plans; developers reserve the right to make modifications and changes to the project, in whole and in part, and to the information contained herein. Dimensions including square footage and specifications are approximate, subject to change without notice, and subject to normal construction variances and tolerances. Please refer to the Condominium Information Statement and the proposed condominium documents included with same for further information and disclosures with regard to methodology of square feet calculations, percentage ownership allocations, and the like. The construction of the proposed improvements are subject to modifications which may be required by applicable city or governmental permitting requirements.





Q c



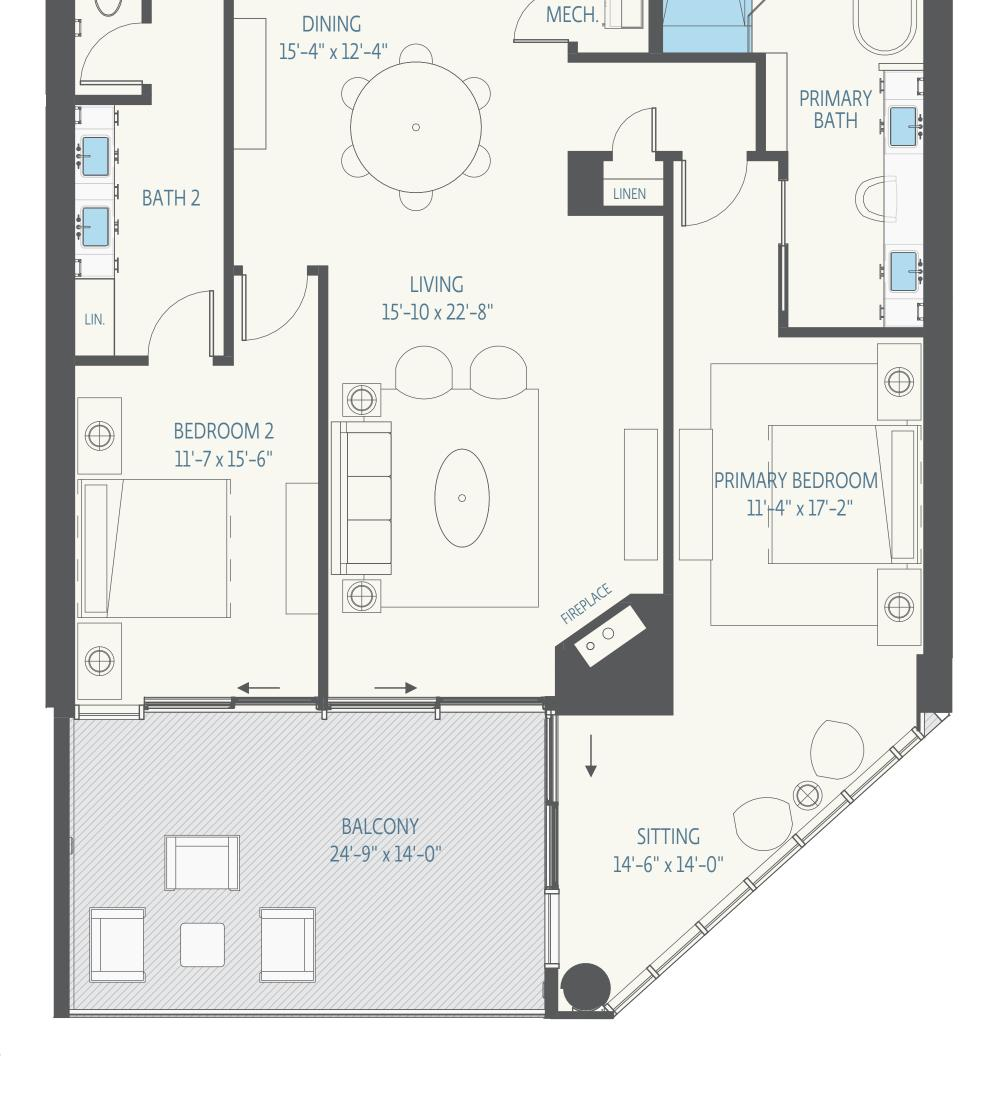
RESIDENCE:	2,845 SF
VECTIBILIE.	E A CE

HENRY PH

Ν

 \wedge

3 BED | 3.5 BATH | STUDY





This floor plan is conceptual for marketing purposes as a guide only, is subject to change, and may include optional features. Any furnishings shown or depicted are not included. Generally, the percentage ownership attributable to the units is based upon the total square feet of the indoor and outdoor living areas of each unit, which may include the balcony. All content (including information about square footage, features, fixtures, fixtures, fixtures, fixtures, fixtures, fixtures, fixtures, fixtures, and specifications) provided are conceptual based on preliminary development plans; developers reserve the right to make modifications and changes to the project, in whole and in part, and to the information contained herein. Dimensions including square footage and specifications are approximate, subject to change without notice, and subject to normal construction variances and tolerances. Please refer to the Condominium Information Statement and the proposed condominium documents included with same for further information and disclosures with regard to methodology of square feet calculations, percentage ownership allocations, and the like. The construction of the proposed improvements are subject to modifications which may be required by applicable city or governmental permitting requirements.

ROBERTA : PENTHOUSE

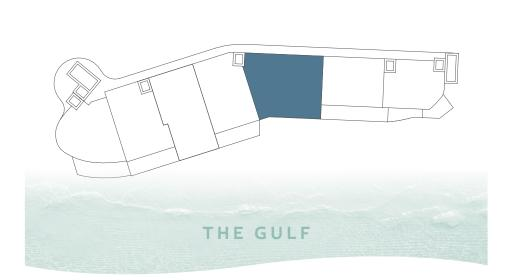




ROBERTA PH

3 BED | 3.5 BATH | STUDY

RESIDENCE:	3,628 SF
VESTIBULE:	53 SF
BALCONY:	620 SF
TOTAL:	4,301 SF



Developed by: SATYA Exclusive Sales and Marketing by: Designed by: SCALE: 1/4" = 1'-0" Designed by: SCALE: 1/4" = 1'-0"

This floor plan is conceptual for marketing purposes as a guide only, is subject to change, and may include optional features. Any furnishings shown or depicted are not included. Generally, the percentage ownership attributable to the units is based upon the total square feet of the indoor and outdoor living areas of each unit, which may include the balcony. All content (including information about square footage, features, fixtures, fittings, finishes, and specifications) provided are conceptual based on preliminary development plans; developers reserve the right to make modifications and changes to the project, in whole and in part, and to the information contained herein. Dimensions including square footage and specifications are approximate, subject to change without notice, and subject to normal construction variances and tolerances. Please refer to the Condominium Information Statement and the proposed condominium documents included with same for further information and disclosures with regard to methodology of square feet calculations, percentage ownership allocations, and the like. The construction of the proposed improvements are subject to modifications which may be required by applicable city or governmental permitting requirements.

